EUREX Architects of trusted markets



ESG Index Derivatives

DAX 50® ESG Index Futures & Options

November 2024

Eurex product coverage

ESG index methodologies and principles

Index Composition Approach	Description	EUREX Product Coverage ² (Bloomberg Prod. Code)				
Negative Screening	Excluding companies based on standardized/common exclusions screens such as tobacco, thermal coals, controversial weaponsetc.	STOXX Europe 600 ESG-X futures (FUEA) / options (SXXPESGX) STOXX USA 500 ESG-X futures (QFCA)				
Norms-Based Screening	Excluding companies that are not in compliance with the United Nations Global Compact principles	MSCI ESG Screened futures (8 regions)/ options (4 regions) (HRLA, AUEA, UMEA, HRRA, HRWA, HRIA, HRYA, MUYA)				
ESG Integration Positive Screening	Incorporating ESG scores to enhance the risk-return profile of a benchmark index Inclusion of companies that show (relatively) the best performance on ESG criteria chosen by the index providers	DAX 50 ESG futures (XSDA) / options (DAXESGK) STOXX Europe ESG Leaders Select 30 futures (AVSA)/ options (SEESGSEP) EURO STOXX 50 ESG futures (XSSA) / options (SX5EESG) STOXX Europe 600 SRI futures (CIEA) MSCI SRI futures (4 regions) (CIWA, CIYA, CISA, CITA) Bloomberg MSCI Euro Corporate SRI Index fut. (LXYA Index)				
Green Bond Investing	Active selection of green bonds according to the criteria set out by MSCI ESG research and Green Bond Principles	Bloomberg MSCI Global Green Bond Index fut. (LXAA Index)				
Climate Thematics	Aim at reducing exposures to companies directly involved in fossil value chain or transition risk	EURO STOXX 50 Low Carbon futures (BCYA) STOXX Europe Climate Impact futures ³ (FAEA) MSCI ESG Enhanced Focus CTB futures (5 regions) (SJYA, SHRA, SHSA, FIFA, SHRA)				

2) This is ordered by the main index methodology. All graphs are only used for illustrative purposes.
 It is possible that certain indices could have multiple index composition approaches indicated on the left. Please refer to the Appendix for more information on index methodology.
 3) The full name of the index tracked is STOXX® Europe Climate Impact Ex Global Compact Controversial Weapons & Tobacco Index Futures (FSCI)

Premises Behind the DAX® 50 ESG¹

- Apply ESG minimum screens
- Incorporate ESG score-based selection element



- Maintain the DAX[®] philosophy
- Meet demand for new investable solution that is similar to the DAX[®] but incorporates ESG screens and an ESGbased inclusion element

- Broaden number of constituents
- Lower component weight cap

DAX[®] 50 ESG Methodology Overview¹

Universe	 Filter base universe: HDAX[®] (DAX[®] + MDAX[®] + TecDAX[®]) for stocks in breach of a minimum ESG screen²: Global Standard Screenings (if non-compliant) Involvement in controversial weapons (if yes) Military contracting³ (5% revenue threshold) Nuclear power (5% revenue threshold) Thermal coal (5% revenue threshold) Tobacco production (0% revenue threshold – manufacturing, 5% revenue threshold – supplying and distribution) Small arms Unconventional Oil & Gas ESG Controversy ESG Risk Rating
Selection	 Rank remaining securities by i) free-float market capitalization, and ii) ESG score Select 50 large companies with good ESG scores² Selection mechanism designed to achieve low turnover
Weighting	 Weight selected securities by free-float market capitalization subject to 7% component level cap
Maintenance	 Semi-Annual recomposition in March and September applying the "Regular Exit" and "Regular Entry" rules Quarterly rebalancing applying the "Fast Exit" and "Fast Entry" rules

1) ESG index methodology as provided by STOXX

As identified by Sustainalytics. Additionally, companies which do not have product involvement data are not considered for selection. Companies with no ESG scores are assigned a zero score
 Military contracting here refers to revenues from manufacturing military weapons systems and/or integral tailor made components or from tailor made products or services that support military weapons

Minimum ESG Screens (1/3): Norms-based Screening¹

Global Standard Screening as provided by Sustainalytics



Minimum ESG Screens (2/3): Involvement Screening¹

Controversial weapons	 Involved² companies are excluded, with controversial weapons being defined as anti-personnel mines, biological and chemical weapons, cluster weapons, depleted uranium, nuclear weapons and white phosphorus weapons The criteria for involvement are:
	 Production or sale of controversial weapons Holding company owns >10% of voting rights of an involved company >10% of voting rights of a company are owned by the involved company
Military contracting	 Involved² companies are excluded which generate: >5% revenues from manufacturing military weapons systems and/or integral, tailor-made components of these weapons >5% revenues from tailor made products and/or services that support military weapons

Minimum ESG Screens (3/3): Involvement Screening¹

Nuclear power	 Involved² companies are excluded which generate: >5% revenues from nuclear power production, e.g. utilities that own/operate nuclear power generators >5% revenues from nuclear power supporting products/services, e.g. design and construction of: nuclear power plants, specialized parts for use in nuclear power plants; special services such as transport of nuclear power materials; uranium mining or exploration >5% revenues from nuclear power distribution from resale or distribution of such electricity. Applies to distributors, resellers and utilities that distribute nuclear power as a part of their energy mix. Relevant is the percentage of a company's energy mix that is generated from nuclear power
Thermal coal	 Involved² companies are excluded which generate: >5% revenues from thermal coal extraction, including mining and exploration >5% power generation capacity: coal-fired electricity, heat or steam generation capacity/thermal coal electricity production, including utilities that own/operates coal-fired power plants
Tobacco production	 Involved² companies are excluded which generate: >0% revenues from manufacturing tobacco products

DAX[®] 50 ESG Risk-Return Profile vs. the DAX^{®1}

Risk and return characteristics²

	DAX® 50 ESG	DAX®
Since inception return	6.69%	7.58%
1y return	20.67%	26.16%
3y return	6.62%	8.32%
5y return	9.55%	9.43%
Since inception volatility	19.42%	19.71%
1y volatility	11.55%	12.05%
3y volatility	17.53%	17.47%
5y volatility	20.97%	21.07%
Maximum drawdown ²⁾	40.99%	38.78%
Overall Sharpe ratio ²⁾³⁾	0.42	0.45
Tracking error vs. DAX (overall)	1.93%	-

Performance (EUR TR): Sep 30, 2014 to Sep 30, 2024



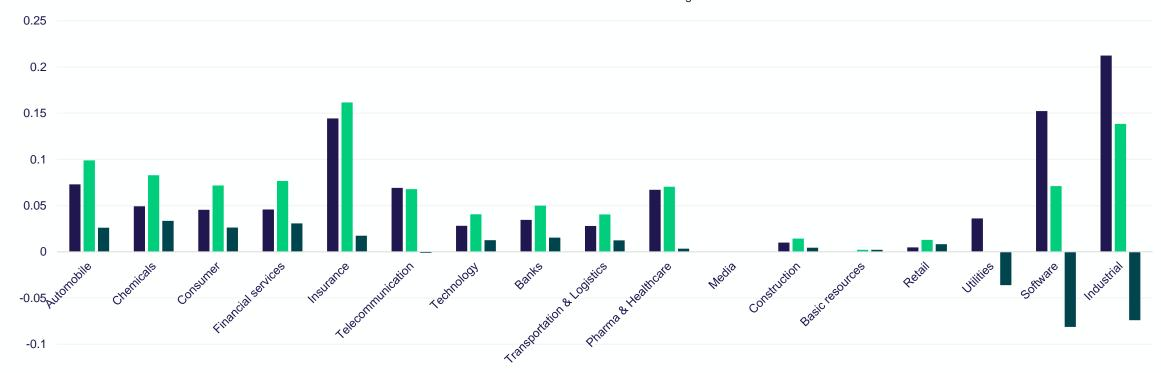
1) Information provided by STOXX, 2024

2) STOXX data as of Sep 30, 2024. Annualized returns and annualized volatility (standard deviation) figures are used

3) €STR used as a proxy for riskless returns

4) STOXX data from Sep 30, 2014 – Sep 30, 2024

DAX[®] 50 ESG Sector Weights vs. DAX^{®1)2)}



■DAX ■DAX 50 ESG ■Active Weight

Current underweight in Industrial and Software driven by exclusions from minimum ESG screens

Information provided by STOXX, 2024
 DAX® sector classification, as of Sep 2024

Companies Ineligible for the DAX® 50 ESG¹

As of September 2024 review, nine stocks were ineligible due to negative screening, thereof six DAX[®] members

					2	
Name	Sector	Free Float in EURm	DAX [®]	MDAX [®]	TecDAX [®]	Reason not eligible
AIRBUS	Industrial	77,037	5.71			Military Contracting
BAYER	Pharma & Healthcare	28,156	2.09			ESG Controversies
E.ON	Utilities	27,651	2.05			Nuclear Power, Thermal Coal
RWE	Utilities	21,017	1.56			Thermal Coal
RHEINMETALL	Industrial	21,244	1.57			Military Contracting
MTU AERO ENGINES	Industrial	14,990	1.11			Military Contracting
HENSOLDT	Industrial	1,736		1.23	1.56	Military Contracting
BILFINGER	Industrial	1,549		1.10		Nuclear Power
HELLA	Automobile	1,790		1.27		Liquidity
Total		195,170	14.09	3.61	1.56	

DAX[®] 50 ESG Index Composition (1/2)¹

					Weight in	index in % ²			
#		Sector	Free-float in EURm	DAX [®] 50 ESG	DAX®	MDAX [®]	TecDAX [®]	ESG Rank ³	FF Rank ³
1	SAP	Software	66,282	7.10	15.23		15.50	49	1
2	ALLIANZ	Insurance	66,168	7.09	8.47			3	3
3	SIEMENS	Industrial	65,485	7.02	9.29			42	2
4	MUENCHENER RUECK	Insurance	65,092	6.97	4.83			4	5
5	DEUTSCHE TELEKOM	Telecommunication	63,343	6.79	6.92		14.81	13	4
6	BASF	Chemicals	41,074	4.40	3.04			66	7
7	DEUTSCHE BOERSE	Financial services	39,558	4.24	2.93			28	10
8	MERCEDES-BENZ GROUP	Automobile	38,722	4.15	2.87			21	6
9	INFINEON TECHNOLOGIES	Technology	37,963	4.07	2.81		15.00	9	8
10	DEUTSCHE POST	Transportation & Logistics	37,743	4.04	2.80			40	9
11	ADIDAS	Consumer	36,217	3.88	2.68			67	11
12	DEUTSCHE BANK	Banks	30,256	3.24	2.24			22	12
13	Vonovia SE	Financial services	22,307	2.39	1.65			10	13
14	BMW	Automobile	21,963	2.35	1.63			55	14
15	SIEMENS ENERGY	Industrial	21,400	2.29	1.59			2	16
16	MERCK	Pharma & Healthcare	20,362	2.18	1.51			15	15
17	VOLKSWAGEN PREF	Automobile	18,728	2.01	1.39			50	17
18	DAIMLER TRUCK	Industrial	18,575	1.99	1.38			38	18
19	COMMERZBANK	Banks	16,321	1.75	1.21			51	19
20	HANNOVER RUECK	Insurance	15,134	1.62	1.12			5	20
21	SYMRISE	Chemicals	15,102	1.62	1.12			26	21
22	FRESENIUS	Pharma & Healthcare	13,767	1.47	1.02			34	23
23	HEIDELBERG MATERIALS	Construction	13,373	1.43	0.99			57	25
24	SIEMENS HEALTHINEERS	Pharma & Healthcare	13,372	1.43	0.99		11.98	11	22
25	HENKEL PREF	Consumer	13,165	1.41	0.98			8	24
	Sum top 25		811,473	86.93	80.69	0.00	57.30		

1) Information provided by STOXX, 2024

2) STOXX data. Weights and free-float in EURm as of close Sep 20, 2024 (constituents effective Sep 30, 2024)
 3) ESG Rank and FF Rank from DAX 50 ESG Ranking sheet as of Oct 3, 2024

DAX[®] 50 ESG Index Composition (2/2)¹

					Weight in	index in % ²			
#		Sector	Free-float in EURm	DAX [®] 50 ESG	DAX®	MDAX®	TecDAX [®]	ESG Rank ³	FF Rank ³
26	BEIERSDORF	Consumer	12,022	1.29	0.89			61	26
27	COVESTRO	Chemicals	10,232	1.10	0.76			25	27
28	BRENNTAG	Industrial	7,927	0.85	0.59			39	29
29	FRESENIUS MEDICAL CARE	Pharma & Healthcare	7,223	0.77		5.13		35	31
30	DR ING HC F PORSCHE PREF.	Automobile	7,165	0.77	0.53			14	30
31	LEG IMMOBILIEN	Financial services	6,863	0.74		4.88		1	32
32	GEA GRP	Industrial	6,730	0.72		4.78		7	33
33	ZALANDO	Retail	6,367	0.68	0.47			62	39
34	CONTINENTAL	Automobile	5,836	0.63	0.43			31	38
35	SARTORIUS PREF.	Pharma & Healthcare	5,823	0.62	0.43		5.22	70	37
36	SCOUT24	Retail	5,663	0.61		4.03		48	40
37	KNORR BREMSE	Industrial	5,163	0.55		3.67		29	43
38	EVONIK INDUSTRIES	Chemicals	5,072	0.54		3.61		12	44
39	TALANX	Insurance	4,535	0.49		3.22		18	45
40	PUMA	Consumer	3,724	0.40		2.65		52	47
41	GERRESHEIMER	Pharma & Healthcare	3,151	0.34		2.24		47	48
42	TAG IMMOBILIEN AG	Financial services	2,799	0.30		1.99		17	52
43	KION GROUP	Industrial	2,360	0.25		1.68		41	54
44	LANXESS	Chemicals	2,318	0.25		1.65		20	55
45	CARL ZEISS MEDITEC	Pharma & Healthcare	2,063	0.22		1.47	1.85	63	56
46	AURUBIS	Basic resources	2,044	0.22		1.45		23	59
47	K + S	Chemicals	1,889	0.20		1.34		57	61
48	HUGO BOSS	Consumer	1,846	0.20		1.31		37	63
49	WACKER CHEMIE	Chemicals	1,607	0.17		1.14		44	68
50	THYSSENKRUPP	Industrial	1,543	0.17		1.10		32	70
:	Sum of 50		933,437	100.00	84.80	47.34	64.37		

1) Information provided by STOXX, 2024

2) STOXX data. Weights and free-float in EURm as of close Sep 20, 2024 (constituents effective Sep 30, 2024)
 3) ESG Rank and FF Rank from DAX 50 ESG Ranking sheet as of Oct 3, 2024

DAX® 50 ESG Index Derivatives – contract specifications

Index	Currency	Index type	Index Level (ca.) ¹	Eurex	Multiplier	Min Block Size	Tick Size	Tick Value	Calendar Tick	Calendar Tick value	Contract value
DAX 50 [®] ESG	EUR	Price	1,801	Future	10	100	0.50	5.00	0.25	2.50	18,010
				Option	10	100	0.10	1.00			
Related benchmark											
DAX®	EUR	GTR	18,685	Future	25		1.00	25.00	0.5	12.50	467,125
Mini DAX	EUR	GTR	18,685	Future	5		1.00	5.0	0.5	2.50	93,425
Micro DAX	EUR	GTR	18,685	Future	1		1.00	1.0	0.5	0.50	18,685

DAX[®] 50 ESG derivatives contract specifications

Description of underlying	A detailed description of the index rules and regulations can be found on the Qontigo website under: <u>www.dax-indices.com/dax50esg-en</u>				
Contract value	EUR 10 per index point				
Settlement	Cash settlement, due on the first exchange day after the final settlement day				
Price determination	In points, with two decimal places				
Minimum price change	Futures: 0.5 (equals EUR 5); Calendar Tick 0.25 (equals EUR 2.5) Options: 0.1 (equals EUR 1)				
Contract months	Futures: The next three quarter months of the cycle March, June, September and December (9 months). Options up to five years				
Last trading day/final settlement day	The third Friday of each maturity month, if this is a trading day at Eurex Deutschland, otherwise the trading day immediately preceding that day				
	The final settlement day is the trading day following the last trading day				
Final settlement price	Start of the call phase of the intra-day auctions in the electronic trading system of the Frankfurt Stock Exchange as determined by the Management Board of Eurex Deutschland				

1) Index level, 21.05.2024

Further Information

Please contact for more information about ESG Index Derivatives



Christine Heyde Equity & Index Product Design

Eurex Frankfurt AG Mergenthalerallee 61 65760 Eschborn Tel: +49 (0)69 2 11-1 56 98 christine.heyde@eurex.com



Achim Stefan Karle Equity & Index Sales EMEA

Eurex Frankfurt AG Mergenthalerallee 61 65760 Eschborn Tel: +49 (0)69 2 11-1 87 57 achim.karle@eurex.com

Link to Eurex Circular 076/20 Equity index derivatives: Introduction of futures and options on the EURO STOXX® 50 ESG and DAX® 50 ESG indexes Further information Attachment 1 to Eurex circular 076/20 Attachment 2 to Eurex circular 076/20 Attachment 3 to Eurex circular 076/20 Attachment 4 to Eurex circular 076/20

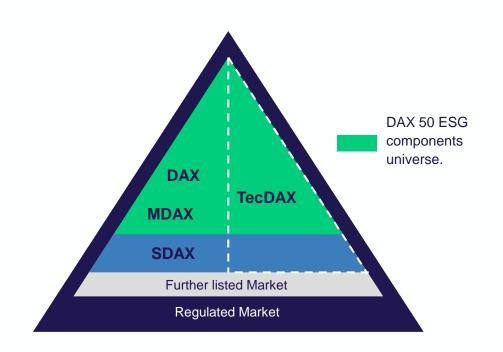




Appendix

Liquidity and Size are Important for DAX® 50 ESG

Universe: FWB, Frankfurt Stock Exchange – Regulated Market



Starting from the HDAX[®] universe (DAX[®], MDAX[®], TecDAX[®]) and including market cap and turnover rankings help to ensure that the profile of the DAX[®] 50 ESG Index, from a size perspective, does not deviate excessively from that of the DAX[®] and that the inherent benefits from larger-cap securities (such as increased liquidity) are preserved in the **DAX[®] 50 ESG**

Methodology overview of DAX® and DAX® 50 ESG¹

	DAX	DAX 50 ESG
Universe	Prime All Share and General All Share	HDAX (DAX + MDAX + TecDAX)
Component selection	40 largest companies (by market capitalization) on the FSE's Regulated Market that meet certain minimum quality and profitability requirements; only eligible for inclusion if they meet a profitability requirement for the two most recent fiscal years	After applying ESG exclusion criteria, 50 companies are selected on the basis of the quantitative criteria represented by the free-float market capitalization and the ESG score (see next slide for further details)
Weighting	free-float market capitalization weighted	free-float market capitalization weighted
Capping	15% (on a quarterly basis)	7% (on a quarterly basis)

Based on ESG index methodology as provided by STOXX
 Regular entry criteria, please refer to the full methodology guide and proceeding slides for further details

DAX[®] 50 ESG – Fast Exit Rules (1/2)¹

Like DAX Index, the index composition of DAX® 50 ESG Index is reviewed quarterly based on the Fast Exit and Fast Entry rules and semi-annually in March and September based on the Regular Exit and Regular Entry rules.

The "Overview of rules" table shows when and how the rules detailed below apply.

DAX® 50 ESG	Candidate rank FF MCap²/ESG	Alternate candidate rank FF MCap/ESG	Mar	Jun	Sep	Dec
Fast Exit	75/75	60/60; 60/65; 60/70	\checkmark	~	~	\checkmark
Fast Entry	40/40	60/60	\checkmark	\checkmark	\checkmark	\checkmark
Regular Exit	70/70	60/60	\checkmark		\checkmark	
Regular Entry	50/50	60/60	\checkmark		\checkmark	

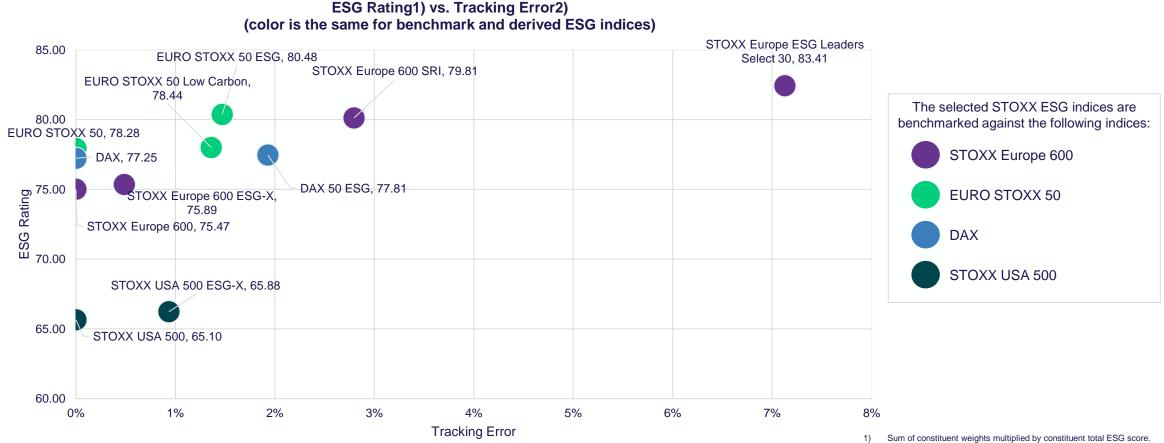
DAX[®] 50 ESG – Fast Exit Rules (2/2)¹

Fast Exit: A company in the selection index is replaced if it has a lesser rank than the 'candidate rank' in one of the two criteria of Free Float Market Capitalization or ESG score (see the "Overview of rules" table; for example, greater than 75 in the Free Float Market Capitalization criterion or greater than 75 in ESG criterion in the DAX® 50 ESG ranks). It is replaced by the company with the highest Free Float Market Capitalization that has the corresponding ranking positions for both criteria in the 'alternate candidate rank' stated in the "Overview of rules" table for the respective selection index (e.g., smaller than or equal to 60 in the DAX® 50 ESG ranks). If there are no companies that meet these conditions, the successor is determined by relaxing the ESG score criterion twice gradually, each time by five ranks (e.g., 60/65, then 60/70 in the DAX 50 ESG ranks). If there is still no company that meets the criteria, the company with an ESG rank of equal to or less than 60 which has the highest free float market capitalization is determined as the successor.

For further Information please see "Guide to the DAX Equity Indices": https://www.stoxx.com/document/Indices/Common/Indexguide/DAX_Equity_Indices.pdf

1) Based on ESG index methodology as provided by STOXX

STOXX ESG indices underlying Eurex derivatives: ESG rating vs Tracking error



Sustainalytics' ESG Ratings measure how well companies proactively manage the environmental, social and governance issues that are the most material to their business. The research framework broadly addresses three themes: Environmental (E), Social (S) and Governance (G). Sustainalytics defines a set of indicators within each of these E, S and G themes, and companies are scored from 0 to 100 based on their performance in each indicator. The companies' E, S, G and overall ESG Scores are then derived from the sum of the weighted average of the underlying indicator scores. Higher ESG Score indicates better ESG performance.

Source: STOXX, Sustainalytics. Data as of Sep 30, 2024

STOXX ESG indices underlying Eurex derivatives: ESG profile comparison (1)

Index	EURO STOXX 50 ESG	EURO STOXX 50 Low Carbon	STOXX Europe ESG Leaders Select 30	STOXX Europe 600 ESG-X	STOXX Europe 600 SRI	STOXX USA 500 ESG-X	DAX 50 ESG
Benchmark	EURO STOXX 50	EURO STOXX 50	STOXX Europe 600	STOXX Europe 600	STOXX Europe 600	STOXX USA 500	DAX
ESG Rating	80.48	78.44	83.41	75.89	79.81	65.88	77.81
Environmental Rating	83.21	81.31	84.36	76.82	82.34	70.08	79.41
Social Rating	76.54	74.57	80.85	72.89	76.37	62.40	75.98
Governance Rating	82.69	80.57	86.12	78.87	81.96	65.70	78.61
GHG Intensity	72.14	22.12	74.00	75.21	13.52	48.18	78.60
Controversial Weapons	0.00%	0.00%	0.00%	0.00%	0.00%	0.00%	0.00%
Tobacco	0.00%	0.00%	0.00%	0.00%	0.00%	0.00%	0.00%
ESG approach	 Exclusionary screening Replace excluded companies with those from EURO STOXX universe aligned with the screening criteria accordingly 	 Exclusionary screening Emission-intensity-based weighting scheme 	Exclusionary screening and ESG-score-based weighting scheme applied in the index universe (STOXX Global ESG Leaders) construction	Exclusionary screening	 Exclusionary screening Best-in-class 	Exclusionary screening	 Exclusionary screening Select companies with highest ESG scores

STOXX ESG indices underlying Eurex derivatives: ESG profile comparison (2)

Exclusionary screens ¹	EURO STOXX 50 ESG	EURO STOXX 50 Low Carbon	STOXX Europe ESG Leaders Select 30 ²	STOXX Europe 600 ESG-X	STOXX Europe 600 SRI	STOXX USA 500 ESG-X	DAX 50 ESG
Norms-Based Screening	v	v	V	V	v	v	v
ESG Controversies	v		v	v	v	v	v
Controversial weapons	v	v	v	v	v	v	v
Tobacco	v	v	v	v	v	V	v
Thermal coal	v	v	v	v	v	V	v
Nuclear Power					v		v
Conventional oil & gas					v		
Unconventional oil & gas	v	v	v	v	v	V	v
Small arms	v	v	v	v	v	V	v
Military contracting	v	V	v	v	v	v	
Adult entertainment					v		
Gambling					v		
Alcohol					v		
ESG Risk Ratings	v		v	V	v	v	v

Source: STOXX. Data as of Sep 30, 2024 V

V = Exclusionary screen included in methodology

 Please note that exclusionary screens names might not match the exact wording as provided in the STOXX methodology due to indices using different ESG data sources (Sustainalytics, ISS ESG)
 Exclusionary screens are applied to the index universe

EUREX

Eurex trading and clearing fees

DAX 50 ESG derivatives

	Currency	Trade type	Account	Standard	Reduced	Reduced as of
DAX 50 ESG		Order book	А	0.20	n.a.	n.a.
Futures ¹	EUD		P/M	0.15	n.a.	n.a.
	EUR		А	0.30	n.a.	n.a.
	EnLight / TES	P/M	0.25	n.a.	n.a.	

	Currency	Trade type	Account	Standard	Reduced	Reduced as of
DAX 50 ESG options ¹		Order book	А	0.18	0.09	3,000
		Order book	P/M	0.15	0.08/n.a.	2,000/ n.a.
	EUR	End inht	A	0.19	0.10	3,000
		EnLight	P/M	0.15	0.08/n.a.	2,000/ n.a.
		TEO	А	0.20	0.10	3,000
		TES	P/M	0.15	0.08/n.a.	2,000/ n.a.

1) For detailed and legally binding Eurex fees pls see Price List

EUREX Architects of trusted markets



Thank you!



Disclaimer

© Eurex 2024

Deutsche Börse AG ("DBAG"), Clearstream Banking AG ("Clearstream"), Eurex Frankfurt AG ("Eurex"), Eurex Clearing AG ("Eurex Clearing") and Eurex Repo GmbH ("Eurex Repo") are corporate entities and are registered under German law. Eurex Global Derivatives AG is a corporate entity and is registered under Swiss law. Clearstream Banking S.A. is a corporate entity and is registered under Luxembourg law. Eurex Frankfurt AG is the administrating and operating institution of Eurex Deutschland. Eurex Deutschland is in the following also referred to as the "Eurex Exchange".

All intellectual property, proprietary and other rights and interests in this publication and the subject matter hereof (other than certain trademarks and service marks listed below) are owned by DBAG or its affiliates and subsidiaries or used under authorization by their respective owners, including, without limitation, all patent, registered design, copyright, trademark and service mark rights. While reasonable care has been taken in the preparation of this publication to provide details that are accurate and not misleading at the time of publication DBAG, Clearstream, Eurex, Eurex Clearing, Eurex Repo as well as the Eurex Exchange and their respective subsidiaries, servants and agents (a) do not make any representations or warranties, whether express or implied, regarding the information contained herein, including, without limitation, with respect to (i) the methodological approach and principles of ESG index providers for the composition and sustainability assessment of their ESG indices and (ii) the actual composition of the indices, including without limitation any implied warranty of merchantability or fitness for a particular purpose or any warranty with respect to the accuracy, correctness, quality, completeness or timeliness of such information, and (b) shall not be responsible or liable for any third party's use of any information contained herein under any circumstances, including, without limitation, in connection with actual trading or otherwise or for any errors or omissions contained in this publication.

This publication is published for information purposes only and shall not constitute investment advice respectively does not constitute an offer, solicitation or recommendation to acquire or dispose of any investment or to engage in any other transaction. This publication is not intended for solicitation purposes but only for use as general information. All descriptions, examples and calculations contained in this publication are for illustrative purposes only. Eurex and Eurex Clearing offer services directly to members of the Eurex Exchange respectively to clearing members of Eurex Clearing. Those who desire to trade any products available on the Eurex market or who desire to offer and sell any such products to others or who desire to possess a clearing license of Eurex Clearing to participate in the clearing process provided by Eurex Clearing, should consider legal and regulatory requirements of those jurisdictions relevant to them, as well as the risks associated with such products, before doing so. Only Eurex derivatives that are CFTC-approved may be traded via direct access in the United States or by United States persons. A complete, up-to-date list of Eurex derivatives that are CFTC-approved is available at: https://www.eurex.com/ex-en/rules-regs/eurexderivatives-us/direct-market-access-from-the-us. In addition. Eurex representatives and participants may familiarize U.S. Qualified Institutional Buyers (QIBs) and broker-dealers with certain eligible Eurex equity options and equity index options pursuant to the terms of the SEC's July 1, 2013 Class No-Action Relief. A complete, up-to-date list of Eurex options that are eligible under the SEC Class No-Action Relief is available at: https://www.eurex.com/ex-en/rules-reas/eurex-derivatives-us/eurex-options-in-the-us-for-eligiblecustomers. Lastly, U.S. QIBs and broker-dealers trading on behalf of QIBs may trade certain single-security futures and narrow-based security index futures subject to terms and conditions of the SEC's Exchange Act Release No. 60,194 (June 30, 2009), 74 Fed. Reg. 32,200 (July 7, 2009) and the CFTC's Division of Clearing and Intermediary Oversight Advisory Concerning the Offer and Sale of Foreign Security Futures Products to Customers Located in the United States (June 8, 2010). Trademarks and Service Marks Buxl®, DAX®, DivDAX®, eb.rexx®, Eurex®, Eurex Repo®, Strategy Wizard®, Euro GC®, FDAX®, FWB®, GC Pooling®, CPI®, MDAX®, ODAX®, SDAX®, TecDAX®, USD GC Pooling®, VDAX®, VDAX-NEW® and Xetra® are registered trademarks of DBAG or its affiliates and subsidiaries. MSCI®. EAFE®. ACWI® and all MSCI indexes (the "Indexes"), the data included therein, and service marks included therein are the intellectual property of MSCI Inc., its affiliates and/or their licensors (together, the "MSCI Parties"). The Indexes are provided "as is" and the user assumes the entire risk of any use it may make or permit to be made of the Indexes. No MSCI Party warrants or guarantees the originality, accuracy and/or completeness of the Indexes and each expressly disclaims all express or implied warranties. No MSCI Party shall have any liability for any errors or omissions in connection with any of the Indexes, or any liability for any direct. indirect, special, punitive, consequential or any other damages (including lost profits) even if notified of the possibility of such damages. For full disclaimer see msci.com/disclaimer. ATX®, ATX® five, CECE® and RDX® are registered trademarks of Vienna Stock Exchange AG. IPD® UK Quarterly Indexes are registered trademarks of Investment Property Databank Ltd. IPD and have been licensed for the use by Eurex for derivatives. SLI®. SMI® and SMIM® are registered trademarks of SIX Swiss Exchange AG. The STOXX® indexes, the data included therein and the trademarks used in the index names are the intellectual property of STOXX Limited and/or its licensors. Eurex derivatives based on the STOXX® indexes are in no way sponsored, endorsed, sold or promoted by STOXX and its licensors and neither STOXX nor its licensors shall have any liability with respect thereto. PCS® and Property Claim Services® are registered trademarks of ISO Services. Inc. Korea Exchange. KRX, KOSPI and KOSPI 200 are registered trademarks of Korea Exchange Inc. The names of other companies and thirdparty products may be trademarks or service marks of their respective owners. FTSE® is a trademark of the London Stock Exchange Group companies and is used by FTSE International Limited under license. The names of other companies and third-party products may be trademarks or service marks of their respective owners. PRIIPs: Eurex Deutschland qualifies as manufacturer of packaged retail and insurance-based investment products (PRIIPs) under Regulation (EU) No 1286/2014 on key information documents for packaged retail and insurance-based investment products (PRIIPs Regulation) and provides key information documents (KIDs) covering PRIIPs traded on Eurex Deutschland on its website under the following link: https://www.eurex.com/ex-en/rules-regs/priips-kids. In addition, according to Art. 14(1) PRIIPs Regulation the person advising on, or selling, a PRIIP shall provide the KID to retail investors free of charge.