# EUREX Architects of trusted markets



## Product Coverage ESG Index Derivatives - Futures & Options

December 2024

## **Derivatives on ESG Equity Indices at Eurex**

### Based on Benchmarks from STOXX, MSCI & DAX

				\$	<b>STOXX</b>			
E	URO STOXX				STOXX E	urope 600		STOXX USA 500
EURO STOXX 50 ESG SX5EESG	EURO STOXX 50 L SX5ELC		STOXX EUROPE 600 ESG-X SXXPESGX	SG-X Impact		STOXX Europe ESG Leaders Select 30 SEESGSEP	STOXX Europe 600 SRI (Socially Responsible Investing)	STOXX USA 500 ESG-2 SU5LESGX
Futures & Options	Future	S	Futures & Options		Futures	Futures & Options	Futures	Futures
			MS	CI				DAX
MSCI World	MSCI EM	MSCI EA	AFE MSCI	USA	MSCI Japan	MSCI Europe	MSCI EM Asia	DAX 50
ESG Screened futures - HRLA + Index Options - NU721415 ESG Enhanced Focus - SJYA Shares MSCI World ESG Enh. UCITS Options - EEWD LN	ESG Screened futures - HRRA ESG Enhanced Focus - SHRA iShares MSCI EM ESG Enh. UCITS Options - EEDM LN ESG Screened Index Options - NU728007	ESG Scree futures - H		HRIA tions - 007 anced SICA SCI USA UCITS	ESG Screened futures - HRYA ESG Enhanced Focus - SHWA	ESG Enhanced Focus - SHSA ESG Screened AUEA, MSCI EMU ESG Screened - UMEA iShares MSCI Europe ESG Enh. UCITS Options - EMNU GY	Asia ESG Screened futures - MUYA ESG Screened Index Options - NU733353	DAX 50 ESG - DAXESGK
MSCI World SRI Futures	MSCI EM SRI Futures		MSCI US Futur			MSCI Europe SRI Futures		
Futures, Options on ETFs & Index Options	Futures & Options on ETFs	Future	Futures, Op s ETFs & Optic	Index	Futures	Futures & Options on ETFs	Futures	Futures & Options

## **Eurex product coverage**

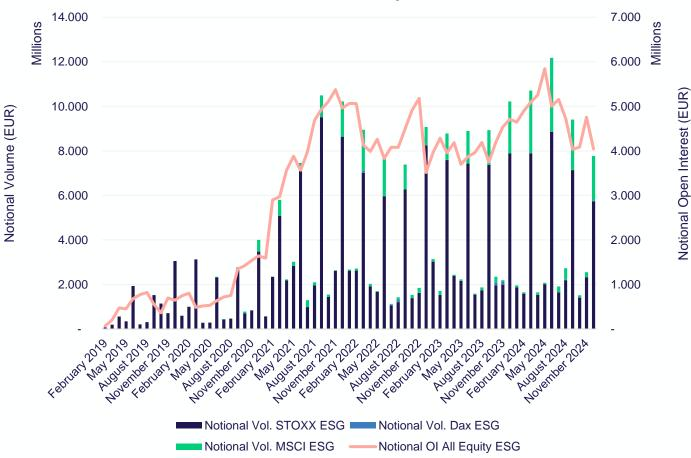
### ESG index methodologies and principles

Description	EUREX Product Coverage <sup>2</sup> (Bloomberg Prod. Code)					
Excluding companies based on standardized/common exclusions screens such as tobacco, thermal coals, controversial weaponsetc.	STOXX Europe 600 ESG-X futures (FUEA) / options (SXXPESGX) STOXX USA 500 ESG-X futures (QFCA)					
Excluding companies that are not in compliance with the United Nations Global Compact principles	MSCI ESG Screened futures (8 regions)/ options (4 regions) (HRLA, AUEA, UMEA, HRRA, HRWA, HRIA, HRYA, MUYA)					
Incorporating ESG scores to enhance the risk-return profile of a benchmark index Inclusion of companies that show (relatively) the best performance on ESG criteria chosen by the index providers	DAX 50 ESG futures (XSDA) / options (DAXESGK) STOXX Europe ESG Leaders Select 30 futures (AVSA)/ options (SEESGSEP) EURO STOXX 50 ESG futures (XSSA) / options (SX5EESG) STOXX Europe 600 SRI futures (CIEA) MSCI SRI futures (4 regions) (CIWA, CIYA, CISA, CITA ) <u>Bloomberg MSCI Euro Corporate SRI Index</u> fut. (LXYA Index)					
Active selection of <b>green bonds</b> according to the criteria set out by MSCI ESG research and Green Bond Principles	Bloomberg MSCI Global Green Bond Index fut. (LXAA Index)					
Aim at reducing exposures to companies directly involved in fossil value chain or transition risk	EURO STOXX 50 Low Carbon futures (BCYA) STOXX Europe Climate Impact futures <sup>3</sup> (FAEA) MSCI ESG Enhanced Focus CTB futures (5 regions) (SJYA, SHRA, SHSA, FIFA, SHRA)					
	Excluding companies based on standardized/common exclusions screens such as tobacco, thermal coals, controversial weaponsetc. Excluding companies that are not in compliance with the United Nations Global Compact principles Incorporating ESG scores to enhance the risk-return profile of a benchmark index Inclusion of companies that show (relatively) the best performance on ESG criteria chosen by the index providers Active selection of <b>green bonds</b> according to the criteria set out by MSCI ESG research and Green Bond Principles					

2) This is ordered by the main index methodology. All graphs are only used for illustrative purposes. It is possible that certain indices could have multiple index composition approaches indicated on the left. Please refer to the Appendix for more information on index methodology. 3) The full name of the index tracked is STOXX® Europe Climate Impact Ex Global Compact Controversial Weapons & Tobacco Index Futures (FSCI)

### **Volume and Open Interest: Eurex Derivatives on ESG Indices**

Strong track record – Equity Indices Only

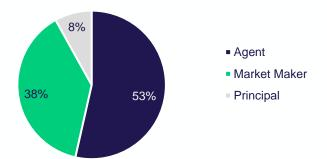


#### Notional Volume and Open Interest

#### STOXX EUROPE 600 ESG-X (FSEG) 1.130.648.490 EURO STOXX 50 ESG (OSSX) 1.051.065.400 STXE 600 ESG-X (OSEG) 436.147.000 EURO STOXX 50 ESG (FSSX) 365.324.540 320.025.103 MSCI World ESG Screened (FMSW) MSCI Europe ESG Screened (FMSR) 289.536.450 MSCI EM ESG Screened (FMSM) 205.790.812 MSCI USA ESG Screened (FMSU) 127.296.554 STXE ESG Ldrs Select 30 (OSLS) 87.200.000 STXE ESG Ldrs Select 30 (FSLS) 12.639.100

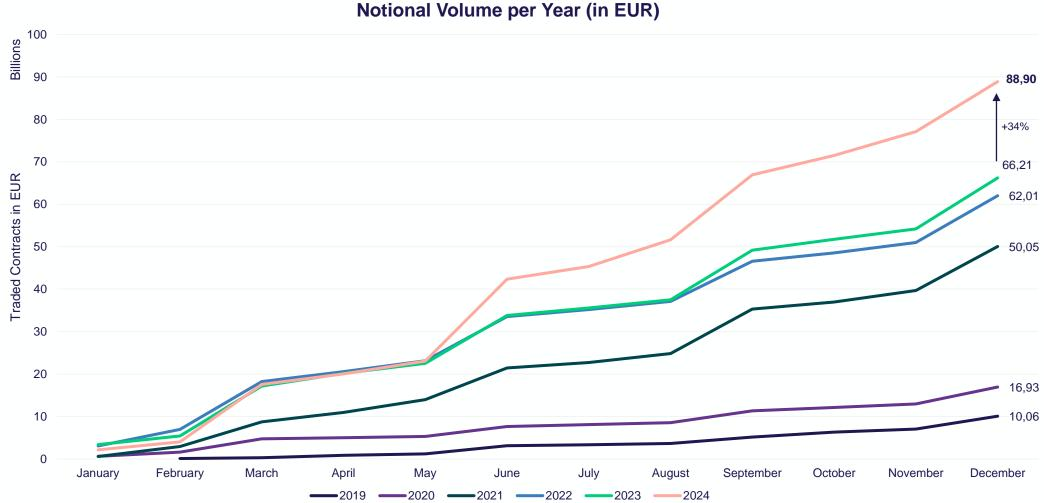
Notional Open Interest (EUR) - Top 10

### FSEG Account Role (2024)



## Notional Volume in all Eurex Derivatives on ESG Indices

Year 2024 is the best year for Eurex ESG Products



EUREX

5

### **Eurex Monthly Statistics: Futures & Options on ESG Indices**

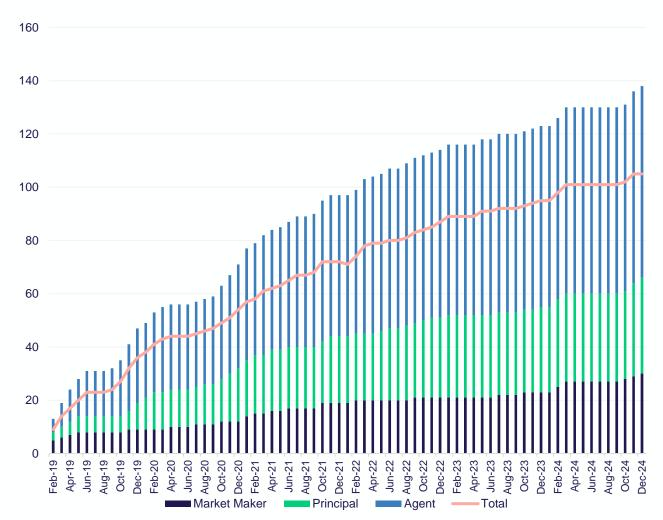
#### Reported date January 6, 2025

Product Name	Eurex Product Code	Traded Contracts Last Month	Daily Average Last Month	Traded Contracts FY 2024	Daily Average FY 2024	Notional Volume Last Month	Notional Volume FY 2024	Open Interest Monthend	Notional Open Interest Monthend
STOXX EUROPE 600 ESG-X	FSEG	227,751	12,653	1,466,260	5,773	4,358,475,398	27,860,982,974	60,237	1,130,648,490
EURO STOXX 50 ESG	OSSX	13,418	745	315,012	1,240	221,795,400	5,561,760,400	60,498	1,051,065,400
STXE 600 ESG-X	OSEG	10,108	562	162,675	640	187,832,000	3,015,257,700	23,090	436,147,000
EURO STOXX 50 ESG	FSSX	44,886	2,494	364,618	1,436	939,352,340	7,511,561,215	17,717	365,324,540
MSCI World ESG Screened	FMSW	16,684	927	82,686	326	685,354,381	3,054,141,615	7,901	320,025,103
MSCI Europe ESG Screened	FMSR	19,740	1,097	86,610	341	590,522,100	2,562,933,350	9,870	289,536,450
MSCI USA ESG Screened	FMSU	4,712	262	41,913	165	262,378,998	2,003,431,475	2,323	127,296,554
STXE ESG Ldrs Select 30	OSLS	200	11	4,700	19	2,000,000	56,000,000	7,300	87,200,000
STXE ESG Ldrs Select 30	FSLS	1,940	108	13,567	53	25,298,600	171,061,200	970	12,639,100
DAX 50 ESG	FSDX	1,353	75	5,073	20	25,885,660	92,270,495	630	11,878,650
MSCI Japan ESG Screened	FMSJ	342	19	1,124	4	8,263,006	26,053,194	143	3,458,345
MSCI EAFE ESG Screened	FMSF	701	39	4,738	19	16,420,548	107,493,846	108	2,515,738
MSCI Europe ESG Enh. F.	FMFO	108	6	797	3	2,685,045	19,472,470	51	1,245,420
STOXX EUROPE 600 SRI	FSRI	105	6	1,277	5	1,740,700	21,377,720	42	684,180
FUT ON MSCI EM ASIA ESG SCREEN	FMSS		0	67,261	265		1,252,979,832		
MSCI EM ESG Enh. Focus	FMFE	341	19	1,531	6	4,861,037	21,287,673		
MSCI Europe SRI	FMRE		0	80	0		2,782,000		
DAX 50 ESG	OSDX		0	25	0		437,500		
STOXX EUROPE 600 ESG-X	FSEG	227,751	12,653	1,466,260	5,773	4,358,475,398	27,860,982,974	60,237	1,130,648,490
Fixed Income Derivatives									
BBG Barc MSCI EU IG SRI TR	FECX	26,216	1,345	202,219	796	4,027,959,170	32,796,961,620	5,443	904,517,740
Total		366,605	20,367	2,822,166	11,111	11,360,824,383	86,138,246,280	196,323	4,744,182,711

## **Active Members in all EUREX ESG Index Derivatives**

### Growing base of clients involved / Liquidity providers

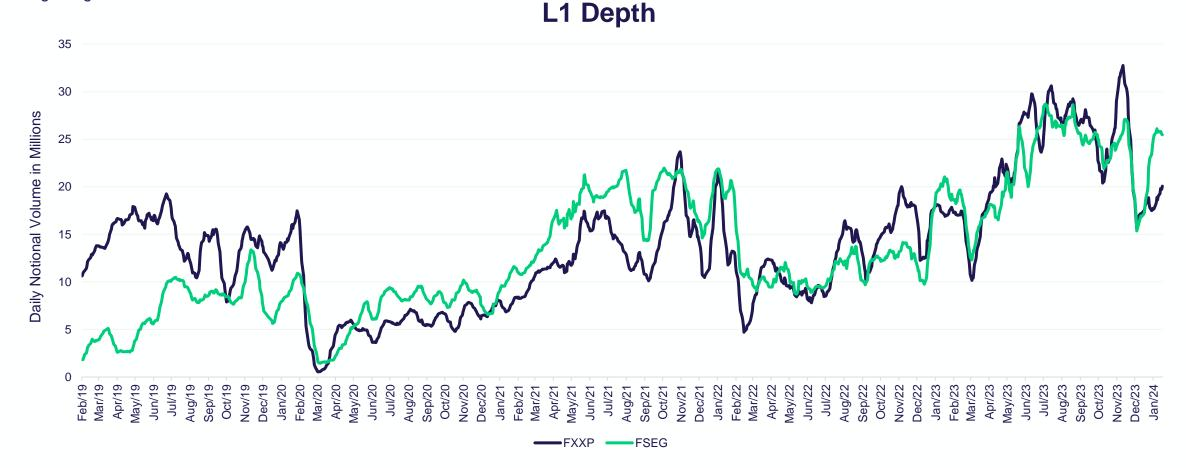
Liquidity Provider (On-Screen)										
Company	Futures/Options	Member ID	Phone Number							
DRW Investments (UK) Ltd.	Futures	DRWAM	+44 20 7031 1369							
Flow Traders B.V	Futures	NEDAM	+31 20 799 8622							
Optiver VOF	Futures & Options	OPXAM	+31 20 708 7621							
Susquehanna	Futures & Options	SISDB	+353 1 802 8118							
Société Générale	Futures	SOGFR	+33 1 42 13 3750							
Liquidity Provider (Off-Bo	ook / TES)									
Company	<b>Futures/Options</b>	Member ID	Phone Number							
Bank of America Merill Lynch	Futures & Options	MLEPA	+44 207 996 1885							
BARCLAYS	Futures & Options	BBIDB BACLO	+33 1 44 58 3297							
BNP Paribas	Futures & Options	BNAPA	+49 69 7193 3117							
Citi Bank	Futures	SAILO	+44 20 3569 3517							
Danske Bank Copenhagen	Futures	DDBCO	+45 45 14 72 93							
Danske Bank Helsinki	Futures	DDBCO	+358 10 236 4713							
Danske Bank Stockholm	Futures	DDBCO	+468 5688 0531							
Deutsche Bank Frankfurt	Futures	DBKFR	+49 69 910 38503							
Flow Traders B.V	Futures	NEDAM	+31 20 799 8622							
Goldman Sachs	Futures & Options	GSIEB	+44 207 774 9077							
IMC Trading	Futures	INMAM	+31 20 798 8519							
Optiver VOF	Futures & Options	OPXAM	+31 20 708 7621							
Skandinaviska Enskilda Banken	Futures	ENSLO	+46 8 5162 3145							
Société Générale	Futures	SOGFR	+33 1 42 13 3750							
Susquehanna	Futures & Options	SISDB	+353 1 802 8118							



## High relative orderbook depth in STXE 600 ESG-X Futures

### Observation period average contracts from 9 AM till 5 PM

On a notional basis, the size of the BBO of STXE 600 ESG-X (FSEG) is comparable to the standard STOXX Europe 600 futures (FXXP) and picking up in the beginning of 2024



EUREX

### STOXX / DAX Product Specifications of Derivatives on ESG Indices

		Benchmark Future	s		_		Futures on I	ESG Indices					Options on I	ESG Indices	_
	DAX®	STOXX Europe 600 <sup>®</sup>	EURO STOXX 50 <sup>®</sup>	STOXX <sup>®</sup> Europe 600 ESG-X	STOXX <sup>®</sup> USA 500 ESG-X	STOXX <sup>®</sup> Europe ESG Leaders	STOXX <sup>®</sup> Europe Climate	EURO STOXX <sup>®</sup> 50 Low Carbon	DAX <sup>®</sup> 50	EURO STOXX 50 <sup>®</sup>	STOXX® Europe 600 SRI	STOXX <sup>®</sup> Europe 600 ESG-X	STOXX <sup>®</sup> Europe ESG Leaders	DAX <sup>®</sup> 50	EURO
						Select 30	Impact		ESG	ESG			Select 30	ESG	STOXX 50 <sup>®</sup> ESG
EUREX Product Code	FDAX	FXXP	FESX	FSEG	FSUS	FSLS	FSCI	FSLC	FSDX	FSSX	FSRI	OSEG	OSLS	OSDX	OSSX*
Currency		E	UR		USD					E	JR				
Index Type	Total Return							Pri	се						
Bloomberg Prod. Code	GX1 <index></index>	SXOA <index></index>	VGA <index></index>	FUEA <index></index>	QFCA <index></index>	AVSA <index></index>	FAEA <index></index>	BCYA <index></index>	XSDA <index></index>	XSSA <index></index>	CIEA <index></index>	SXXPESGX OMON	SEESGSEP OMON	DAXESGK Index OMON	SX5EESG Index OMON
Bloomberg Index	OVA ladau	OV/VD ladau		SXXPESGX	SU5LESGX	SEESGSEP		SXE5LCEP	DAXESGK	SX5EESG	SXXPSRI	SXXPESGX	SEESGSEP	DAXESGK	SX5EESG
Code	GXA <index></index>	SXXP <index></index>	SX5E <index></index>	<index></index>	<index></index>	<index></index>	SXECITEP <index></index>	<index></index>	<index></index>	<index></index>	<index></index>	<index></index>	<index></index>	<index></index>	<index>.</index>
Reuters Product Code	0#FDX	0#FXXP	0#STXE	0#FSEG	0#FSUS	0#FSLS	0#FSCI	0#FSLC	FSDX	FSSX		OSEG.EX	OSLS.EX	OSDX.EX	OSSX.EX
Contract months				The next three q	uarter months of the	cycle March, June,	September and Dece	mber (9 months)				Up to 60 months	Up to 60 months	Up to 5 years	Up to 5 years
Multiplier	25	50	10	100	100	100	100	100	10	100	100	100	100	10	100
Tick Size (order book)	0.5	0.1	1	0.1	0.05	0.1	0.1	0.1	0.5	0.05	0.1	0.01	0.01	0.1	0.01
Tick Value, in currency	12.5 EUR	5 EUR	10 EUR	10 EUR	5 USD	10 EUR	10 EUR	10 EUR	5 EUR	5 EUR	10 EUR	1 EUR	1 EUR	1 EUR	1 EUR
Minimum Block Trade	250	100	1000	50	100	50	50	50	100	100	50	50	50	100	100
Size, in lots															
CFTC Approved						Yes (Futures)						No	No	No	No
Underlying STOXX	DAX®	STOXX Europe 600 <sup>®</sup>	EURO STOXX 50 <sup>®</sup>	STOXX <sup>®</sup> Europe 600 ESG-X	STOXX <sup>®</sup> USA 500 ESG-X	STOXX® Europe ESG Leaders	STOXX® Europe Climate	EURO STOXX <sup>®</sup> 50 Low Carbon	<u>DAX® 50</u>	EURO STOXX 50 <sup>®</sup> ESG	STOXX® Europe 600 SRI	STOXX <sup>®</sup> Europe 600 ESG-X	STOXX® Europe ESG Leaders	<u>DAX® 50</u>	EURO
Factsheet						Select 30	Impact		ESG				Select 30	ESG	STOXX 50 <sup>®</sup> ESG

### **MSCI - Product Specifications of Derivatives on ESG Indices**

			Benchma	rk Futures										Futures/C	Options on ES	G Indices							
	MSCI World	MSCI EM	MSCI EAFE	MSCI USA	MSCI Japan	MSCI Europe	MSCI World ESG Screened	MSCI EM ESG	MSCI EAFE ESG Screened	MSCI USA ESG Screened	MSCI Japan ESG Screened	MSCI World SRI	MSCI EM SRI	MSCI Europe SRI	MSCI USA SRI	MSCI EM Asia ESG Screened	MSCI Europe ESG Screened	MSCI EMU ESG Screened	MSCI World ESG Enhanced Focus CTB	MSCI EM ESG Enhanced Focus CTB	MSCI Japan ESG Enhanced Focus CTB	MSCI USA ESG Enhanced Focus CTB	MSCI Europe ESG Enhanced Focus CTB
EUREX Product Code	FMWO	FMEM	FMFA	FMUS	FMJP	FMEU	FMSW OMSW	FMSM OMSM	FMSF	FMSU OMSU	FMSJ	FMRW	FMRM	FMRE	FMRQ	FMSS	FMSR	FMSO	FMFW	FMFE	FMFJ	FMFU	FMFO
Currency			USD			EUR				USD				EUR	USD		USD			U	SD		EUR
Index Type												NTR											
Bloomberg Prod. Code	ZWPA	ZTSA	FFAA	ZSOA	FMIA	ZRPA	HRLA	HRRA	HRWA	HRIA	HRYA	CIWA	CIYA	CISA	CITA	MUYA	AUEA	UMEA	SJYA	SHRA	SHWA	SICA	SHSA
Bloomberg Index Code	NDDUWI	NDUEEGF	NDDUEAFE	NDDUUS	NDDUJN	MSDEE15N	NU721415	NU728007	NU728974	NU721417	NU721420	M1WOSOCR	M1EMS	M7CXBRM	M1USSI	NU733561	NE721416	NE721421	NU723911	NU723916	NU723913	NU723912	NE723914
Reuters Product Code	0#FMWO	0#FMEM	0#FMFA	0#FMUS	0#FMJP	0#FMEU	0#FMSW	0#FMSM	0#FMSF	0#FMSU	0#FMSJ	0#FMRW	0#FMRM	0#FMRE	0#FMRQ	0#FMSS	0#FMSR	0#FMSO	0#FMFW	0#FMFE	0#FMFJ	0#FMFU	0#FMFO
Contract months											Up to 36	months; quarterl	y months										
Multiplier	10	100	10	10	10	100	10	10	10	10	10	10	10	10	10	20	10	10	10	10	10	10	10
Tick Size (order book)	1	0.1	1	1	1	0.05	0.5	0.5	0.5	0.5	0.5	0.5	0.5	0.5	0.5	0.5	0.5	0.5	0.5	0.5	0.5	0.5	0.5
Tick Value, in currency	10 USD	10 USD	10 USD	10 USD	10 USD	5 EUR	5 USD	5 USD	5 USD	5 USD	5 USD	5 USD	5 USD	5 EUR	5 USD	10 USD	5 EUR	5 EUR	5 USD	5 USD	5 USD	5 USD	5 EUR
Minimum Block Trade	100	50	1	10	50	250	100	50	50	100	50	10	10	10	10	1	1	1	1	1	1	1	1
Contract value, in currency*	85K	53K	67K	116K	67K	28K	29K	15K	20K	38K	20K	43K	16K	35K	58K	38K	24K	24K	26K	14K	19K	34K	20K
CFTC Approved						Ye	95						No		Yes		Ν	lo			Yes		
Underlying Factsheet	MSCI World	MSCI EM	MSCI EAFE	<u>MSCI USA</u>	<u>MSCI Japan</u>	<u>MSCI</u> Europe	MSCI World ESG Screened	MSCI EM ESG Screened	MSCI EAFE ESG Screened	MSCI USA ESG Screened	MSCI Japan ESG Screened	MSCI World SRI	<u>MSCI EM</u> <u>SRI</u>	MSCI Europe SRI	<u>MSCI USA</u> <u>SRI</u>	MSCI EM Asia ESG Screened	MSCI Europe ESG Screened	MSCI EMU ESG Screened	MSCI World ESG Enhanced Focus CTB	MSCI Emerging Markets ESG Enhanced Focus CTB	MSCI Japan ESG Enhanced Focus CTB	MSCI USA ESG Enhanced Focus CTB	MSCI Europe ESG Enhanced Focus CTB

\* As of May 5, 2022

### **MSCI - Product Specifications of Derivatives on ESG Indices**

		0	otions on ETFs	
	iShares MSCI World ESG Enhanced UCITS	iShares MSCI EM ESG Enhanced UCITS	iShares MSCI USA ESG Enhanced UCITS	iShares MSCI Europe ESG Enhanced UCITS
EUREX Product Code	EEWD	EEDM	EEDS	EMNU
Currency Index Type		USD	NTR	EUR
Bloomberg Prod. Code	EEWD LN	EEDM LN	EEDS LN	EMNU GY
Bloomberg Index Code	EEWD LN	EEDM LN	EEDS LN	EMNU GY
Reuters Product Code	EEWD.L	EEDM.L	EEDS.L	EMNU.DE
Contract months				
Multiplier	1000	1000	1000	1000
Tick Size (order book)	0.01	0.01	0.01	0.01
Tick Value, in currency	10 USD	10 USD	10 USD	10 EUR
Minimum Block Trade	500	500	500	500
Contract value, in currency*	7К	5K	8K	6K
CFTC Approved			No	
Underlying Factsheet	iShares MSCI World ESG Enhanced UCITS	iShares MSCI EM ESG Enhanced UCITS	iShares MSCI USA ESG Enhanced UCITS	iShares MSCI Europe ESG Enhanced UCITS

\* As of May 5, 2022



# Appendix

# ESG Index Methodology as Provided by Index Providers

A detailed description of the index methodology can be found on the STOXX website at www.stoxx.com. or the MSCI website at www.msci.com



## 1. STOXX ESG-X Indices<sup>1)</sup>

Universe	Selection Exclusion-based	<b>Weighting</b> Free Float Market Cap
STOXX EUROPE 600	Maintenance	Index Type
STOXX USA 500	Quarterly rebalancing, annual review	Price Index

#### Methodology changes to be implemented in March 2025:

 Adding additional screens for Coal (>1%), Oil fuels (>10%), Gaseous fuels (>50% / Power Generation), to "Exclude investments in companies referred to Article 12(1)(a) to (g) of CDR (EU) 2020/1818 (PAB exclusionary screens)"

Follow up consultation running until December 11th, 2024 on:

- Reducing the underlying universe by at least 20% due to ESG exclusions
- Switching data provider from Sustainalytics indicators to ISS ESG

■ Selection ■ Exclusions

#### Selection Exclusi

Free float market cap

- UN Global Compact Compliance Principles Global Standards Screening (if non-compliant)
- STOXX will exclude companies that Sustainalytics identifies to have a "Severe" ESG Risk Rating
- Military Contracting Involvement

**Exclusion Criteria:** 

- 10% aggregated revenue threshold from manufacturing related systems, components and products/services
- Controversial weapons: Anti-personnel mines, biological and chemical weapons, cluster weapons, depleted uranium, nuclear weapons and white phosphorus
- Tobacco
  - 0% revenue threshold for manufacturing tobacco products
  - 5% revenue threshold from (1) supplying tobacco-related products/services and (2) distribution and/or retail sale of tobacco products
- Small arms
- 0% revenue threshold for (1) manufacturing and selling assault weapons (2) selling small arms (non-assault weapons) and (3) selling key components of small arms, to civilian customers
- 5% revenue threshold from retail and/or distribution of (1) assault weapons, (2) small arms and (3) manufacturing and selling small arms to military / law enforcement customers
- Unconventional Oil & Gas
  - 5% revenue threshold for (1) Oil & Gas exploration & extraction in Arctic regions, (2) extracting oil sands and (3) shale energy exploration and/or production
- Thermal Coal
- 5% revenue threshold for (1) coal mining and exploration and (2) power generating capacity (coal-fired electricity, heat or steam generation capacity / thermal coal electricity production)

In case a company increases its ESG Controversy Rating to Category 5 (Severe) and becomes non-complaint based on the Sustainalytics Global Standards Screening assessment, the company is deleted on the third dissemination day and replaced.<sup>2)</sup>



## 2. MSCI ESG Screened Indices<sup>1)</sup>

### ESG Exclusion (Screening) Criteria for MSCI World, EAFE, EM, EM Asia, Japan & USA



#### Thermal Coal

Companies deriving 5% or more revenue from mining or thermal coal or 5% or more revenue from thermal coal-based power generation

#### Oil Sands

Companies deriving 5% or more revenue from oil sands extraction

Palm Oil
 Companies deriving 5% or more revenue from palm oil production

#### Arctic Oil & Gas

Companies deriving 5% or more revenue from arctic oil & gas extraction

#### Controversy Thematic Indicators

Companies with a controversy score of 1 on the following indicators: "Environment – Land Use and Biodiversity Score" and "Environment – Supply Chain Management Score"

#### Tobacco

Companies classified as producers or deriving 5% or more aggregate revenue from production, distribution, retail and supply of tobacco-related products

#### Controversial weapons

Companies with ties to cluster bombs, landmines, depleted uranium weapons, chemical and biological weapons, blinding laser weapons, non-detectable fragments, incendiary weapons

#### Civilian Firearms

Companies classified as producers of firearms and small arms ammunition for civilian market or deriving 5% or more revenue from distribution of firearms and small arms

#### Nuclear Weapons

Companies connect with nuclear weapons: Manufacturers, providers of components or auxiliary services related to nuclear warheads and missiles; Assemblers of delivery platforms for nuclear weapons

#### Carbon intensity reduction target

A carbon intensity reduction target of 30% will be applied to each MSCI ESG Screened Index

#### UN Global Compact

14

Companies that are not in compliance with the United Nations Global Compact principles

#### Screens on Very Severe Controversies

The existing screens on Very Severe Controversies (i.e., companies with MSCI ESG Controversies Score of zero) and UN Global Compact will be applied on a monthly basis rather than quarterly, with an implementation as of the last business day of each month

Index changes to be implemented effective February 3, 2025:

MSCI ESG Screened Indexes will be renamed to MSCI Screened Indexes

#### **EUREX**

1) For further information on the upcoming index methodology changes please see the MSCI consultation: <u>MSCI Index Consultation</u>

### 2.a. MSCI EM ESG Screened Index (e.g.)

#### CUMULATIVE INDEX PERFORMANCE – NET RETURNS (USD) (MAY 2012 – SEP 2024)



#### INDEX PERFORMANCE - NET RETURNS (%) (SEP 30, 2024)

						ANNU	ALIZED					
	1 Mo	3 Mo	1 Yr	YTD	3 Yr	5 Yr	10 Yr M	Since lay 31, 2012	Div Yld (%)	P/E	P/E Fwd	P/BV
MSCI Emerging Markets ESG Screened	6.89	8.94	26.46	17.34	-0.04	5.60	4.06	4.77	2.45	16.51	12.48	1.89
MSCI Emerging Markets	6.68	8.72	26.05	16.86	0.40	5.75	4.02	4.63	2.52	16.27	12.42	1.87

#### INDEX RISK AND RETURN CHARACTERISTICS (MAY 31, 2012 - SEP 30, 2024)

				ANNUAL	ANNUALIZED STD DEV (%) 2			SHARPE RATIO 2.3				MAXIMUM DRAWDOWN		
	Beta	Tracking Error (%)	Turnover (%) 1	3 Yr	5 Yr	10 Yr	3 Yr	5 Yr	10 Yr	Since May 31, 2012	(%)	Period YYYY-MM-DD		
MSCI Emerging Markets ESG Screened	1.00	0.63	5.47	17.79	18.61	17.12	-0.11	0.26	0.22	0.28	40.33	2021-02-17-2022-10-24		
MSCI Emerging Markets	1.00	0.00	5.58	17.63	18.63	17.10	-0.09	0.27	0.22	0.27	39.00	2021-02-17-2022-10-24		
	<sup>1</sup> Last	12 months	<sup>2</sup> Based o	n monthly	net returns	data <sup>3</sup>	Based on	NY FED OV	ernight SO	FR from Se	p 1 2021 &	on ICE LIBOR 1M prior that date		

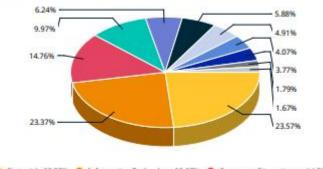
#### **ANNUAL PERFORMANCE (%)**

٧

/ear	MSCI Emerging Markets ESG Screened	MSCI Emerging Markets
2023	9.50	9.83
2022	-21.09	-20.09
2021	-3.08	-2.54
2020	19.25	18.31
2019	19.06	18.42
2018	-15.16	-14.57
2017	38.25	37.28
2016	10.35	11.19
2015	-14.48	-14.92
2014	-1.58	-2.19
2013	-1.58	-2.60

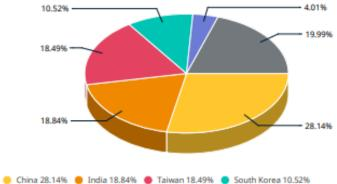
FUNDAMENTALS (SEP 30, 2024)

#### SECTOR WEIGHTS



Financials 23.57% Information Technology 23.37% Consumer Discretionary 14.76%
 Communication Services 9.97% Industrials 6.24% Materials 5.88%
 Consumer Staples 4.91% Energy 4.07% Health Care 3.77% Utilities 1.79%
 Real Estate 1.67%

#### COUNTRY WEIGHTS



China 28,14%
 India 18,84%
 Iaiwan 18,49%
 South Kon
 Saudi Arabia 4.01%
 Other 19,99%

#### EUREX

### 3. DAX<sup>®</sup> 50 ESG Index

Universe HDAX® (DAX® + MDAX® + TecDAX®)	WeightingSelectionFree Float Market CapBased on ESG andComponent level cap 7%Liquidity RankingMaintenanceIndex TypeQuarterly rebalancing, annualPrice Index	<ul> <li>Methodology changes to be implemented in March 2025:</li> <li>Adding additional screens for Coal (&gt;1%), Oil fuels (&gt;10%), Gaseous fuels (&gt;50% / Power Generation), to "Exclude investments in companies referred to Article 12(1)(a) to (g) of CDR (EU) 2020/1818 (PAB exclusionary screens)"</li> <li>Switch of legacy Sustainalytics indicators to the equivalent ISS ESG indicators</li> </ul>
<ul> <li>Selection:</li> <li>Rank remaining securities by <ol> <li>free-float market</li> <li>capitalization</li> <li>order book volume and</li> <li>ESG score</li> </ol> </li> <li>Select 50 large and liquid</li> <li>companies with good ESG scores</li> <li>Selection mechanism designed to achieve low turnover</li> </ul>	Free-float market capitalization subject to 7% component level cap	<ul> <li>Filter base universe: HDAX<sup>®</sup></li> <li>(DAX<sup>®</sup> + MDAX<sup>®</sup> + TecDAX<sup>®</sup>) for stocks in breach of a minimum ESG screen<sup>1</sup>):</li> <li>Global Standard Screening Assessment (if non-compliant)</li> <li>ESG Exclusion Criteria (please refer to the next slide)</li> <li>Maintenance: <ul> <li>Annual recomposition in September applying the "Regular Exit" and "Regular Entry" rules</li> <li>Quarterly rebalancing applying the "Fast Exit" and "Fast Entry" rules</li> <li>Daily screening<sup>3</sup></li> </ul> </li> </ul>
In case a company increases its ESG Cont Rating to Category 5 and becomes non-co based on the Sustainalytics Global Stand Screening assessment, the company is de the third dissemination day and replaced	<ul> <li>Selection = Exclusion = Not Selected</li> <li>Ieted on</li> </ul>	

## 3. DAX<sup>®</sup> 50 ESG Index

Universe	<b>Weighting</b> Free Float Market Cap Component level cap 7%	<b>Selection</b> Based on ESG and Liquidity Ranking	<ul> <li>Methodology changes to be implemented in March 2025:</li> <li>Adding additional screens for Coal (&gt;1%), Oil fuels (&gt;10%), Gaseous fuels (&gt;50% / Power Generation), to "Exclude investments in companies referred to</li> </ul>	
HDAX <sup>®</sup> (DAX <sup>®</sup> + MDAX <sup>®</sup> + TecDAX <sup>®</sup> )	Maintenance		Article 12(1)(a) to (g) of CDR (EU) 2020/1818 (PAB exclusionary screens)"	
	Quarterly rebalancing, annual Index Type		Switch of legacy Sustainalytics indicators to the equivalent ISS ESG indicators	
	review	Price Index		

Filter base universe: HDAX<sup>®</sup> (DAX<sup>®</sup> + MDAX<sup>®</sup> + TecDAX<sup>®</sup>)

for stocks in breach of a minimum ESG screen<sup>1</sup>):

#### **ESG Exclusion Criteria**

- Controversial Weapons
- Military Contracting
  - >5% revenues from (1) manufacturing military weapon systems and/or integral, tailor-made components of these weapons, or
     (2) from tailor made products and/or services that support military weapons
- Nuclear Power
  - >5% revenues from revenues from nuclear power (1) production, (2) supporting products/services, or (3) distribution
- Thermal Coal
  - >5% revenues from (1) thermal coal extraction (including thermal coal mining and exploration), (2) power generation capacity: coal-fired electricity, heat or steam generation capacity / thermal coal electricity production (including utilities that own/operates coal-fired power plants)
- Tobacco
  - >0% revenue from manufacturing tobacco products, and >5% revenues from (1) supplying tobacco-related products/services (2) distribution and/or retail sale of tobacco products
- Small arms
  - >0% revenues from manufacturing and selling key components of small arms or from (1) manufacturing and selling assault weapons (2) selling small arms (non-assault weapons) and (3) selling key components of small arms to civilian customers
  - >5% revenues from retail and/or distribution of (1) assault weapons, (2) small arms (non-assault weapons) or (3) manufacturing and selling small arms to military / law enforcement customers
- Unconventional Oil & Gas
  - >5% revenues from (1) Oil & Gas exploration & extraction in Arctic regions (2) extracting oil sands. This category evaluates oil sands' share of total oil and gas average production in barrels of oil equivalent per day >5% revenues from shale energy exploration and/or production
- ESG Controversy & ESG Risk Rating<sup>2</sup>
  - Controversy rating of category 5 ("Severe")
  - ESG Risk Rating "Severe"

 1) As identified by Sustainalytics. Additionally, companies which do not have product involvement data are not considered for selection. Companies with no ESG scores are assigned a zero score

 2) In case a company increases its ESG Controversy Rating to Category 5 and becomes non-compliant based on the Sustainalytics Global Standards Screening assessment, the company is deleted on the third dissemination day and replaced. For further information on the selection and replacement criteria, please see the Index Guide <a href="https://www.dax-indices.com/document/Resources/Guides/DAX\_Equity\_Indices.pdf">https://www.dax-indices.com/document/Resources/Guides/DAX\_Equity\_Indices.pdf</a>

 For index methodology changes, please refer to <a href="https://www.stoxx.com/market-consultations">https://www.stoxx.com/market-consultations</a>

## 4. EURO STOXX 50<sup>®</sup> ESG Index<sup>2)</sup>



Universe	Weighting	Selection	Methodology changes to be implemented in March 2025:
	Free Float Market Cap		• Adding additional screens for Coal (>1%), Oil fuels (>10%), Gaseous fuels
EURO STOXX <sup>®</sup> index		Introduction of cap factors to ensure overall	(>50% / Power Generation), to "Exclude investments in companies referred to
	Maintenance	ESG score exceeds the target	Article 12(1)(a) to (g) of CDR (EU) 2020/1818 (PAB exclusionary screens)"
	Quarterly review	Index Type	• Switch of legacy Sustainalytics indicators to the equivalent ISS ESG indicators
	-	Price return in EUR and USD	

#### ■ Universe ■ Replacements/ Integration



#### ESG integration by replacement Replacement criteria:

- Companies with the lowest ESG scores are excluded (based on number of holdings) until a total of 20% of the initial Eurostoxx 50 componenets are excluded | All excluded companies are replaced by a Eurostoxx company with a higher ESG score (>50) in the same ICB Supersector. Ranked based on market capitalization
- Global Standards Screening (if non-compliant)
- Military Contracting Involvement
- 10% aggregated revenue threshold from manufacturing related systems, components and products/services
- Controversial weapons: Anti-personnel mines, biological and chemical weapons, cluster weapons, depleted uranium, nuclear weapons and white phosphorus
- Tobacco

- 0% revenue threshold for manufacturing tobacco products
- 5% revenue threshold from (1) supplying tobacco-related products/services and (2) distribution and/or retail sale of tobacco products
- Small arms
- 0% revenue threshold for (1) manufacturing and selling assault weapons (2) selling small arms (non-assault weapons) and (3) selling key components of small arms, to civilian customers
- 5% revenue threshold from retail and/or distribution of (1) assault weapons, (2) small arms and (3) manufacturing and selling small arms to military / law enforcement customers
- Unconventional Oil & Gas
- 5% revenue threshold for (1) Oil & Gas exploration & extraction in Arctic regions, (2) extracting oil sands and (3) shale energy exploration and/or production
- Thermal Coal
- 5% revenue threshold for (1) coal mining and exploration and (2) power generating capacity (coal-fired electricity, heat or steam generation capacity / thermal coal electricity production)

In case a company increases its ESG Controversy Rating to Category 5 and becomes non-complaint based on the Sustainalytics Global Standards Screening assessment, the company is deleted on the third dissemination day and replaced.<sup>2)</sup> STOXX will exclude companies that Sustainalytics identifies to have a "Severe" ESG Risk Rating <sup>1)</sup>

## 5. STOXX® Europe ESG Leaders Select 30 Index

### Risk Based & ESG-Screened futures and options

Universe STOXX® Global ESG Leaders Index	<b>Weighting</b> Volatility weighted (Inverse); 10% cap factor	<b>Selection</b> Based on volatility ranking and selection of the 30 companies with the highest 12m historical dividend yield	1 1	<ul> <li>Methodology changes<sup>2)</sup> to be implemented in March 2025:</li> <li>Upgrade to the new Sustainalytics Risk Rating Measurement scores</li> </ul>
	Maintenance Quarterly upon review of base index	<b>Index Type</b> Price Index		

#### Selection of the STOXX® Global ESG Leaders Index

#### Universe: STOXX Global 1800

#### **Exclusion criteria:**

- Identified as Non-Compliant based on Sustainalytics Global Standards Screening (GSS) Assessment.
- ESG Exclusion Criteria (please refer to next slide)

#### Selection criteria:

- Minimum Filter: Based on normalized scores, selects all companies which have a score greater than or equal to the 50th percentile (i.e. above average) in all three criteria
- Best-in-Class Filter: E,S,G, Individual Leadership Filter (Best 25%)

#### Weighting:

EUREX

Price weighted with an ESG Score factor



#### Selection of the STOXX Europe ESG Leaders Select 30 EUR

#### Selection criteria:

- Stocks that do not have both 12 month historical daily pricing data and 12 month historical dividend yield are removed from the base universe
  - Stocks whose previous 3 and 12 month historical volatilities are the highest are excluded
  - 2. Remaining stocks with the highest 12month historical dividend yields are then selected to be included in the index
- The percentage of exclusion/inclusion at step 1 and 2 is the same and is determined by the Equal Strength Ratio<sup>1)</sup>

1)

## 5. STOXX® Europe ESG Leaders Select 30 Index

### Risk Based & ESG-Screened futures and options

Universe	<b>Weighting</b> Volatility weighted (Inverse); 10% cap factor	<b>Selection</b> Based on volatility ranking and selection of the 30 companies with the highest 12m historical dividend yield	
STOXX® Global ESG Leaders Index	Maintenance Quarterly upon review of base index	Index Type Price Index	

#### Exclusion Criteria of the STOXX Europe ESG Leaders Select 30 EUR

- Exclusion Criteria
- Controversial weapons
  - >0 % revenues from internal production or sale of controversial weapons, the ultimate holding company owns >10% of voting rights of an involved company or >10% of voting rights of a company is owned by the involved company
- Tobacco
  - >0% revenue from manufacturing tobacco products, or >5% revenues from (1) supplying tobacco-related products/services (2) distribution and/or retail sale of tobacco products
- Thermal Coal
  - >5% revenues from (1) revenues from thermal coal extraction (including thermal coal mining and exploration), or (2) power generating capacity (coal-fired electricity, heat, or steam generation capacity / thermal coal electricity production (including utilities that own/operates coal-fired power plants)
- Small arms
  - >0% revenues from manufacturing and selling key components of small arms or from (1) manufacturing and selling assault weapons to civilian customers (2) selling small arms (non-assault weapons) to civilian customers, or (3) selling key components of small arms to civilian customers
  - >5% revenues from retail and/or distribution of (1) assault weapons, (2) small arms (non-assault weapons), or (3) manufacturing and selling small arms to military / law enforcement customers
- Military Contracting
  - I0% aggregated revenues from manufacturing military weapons systems and/or integral, tailor made components of these weapons and from tailor made products and/or services that support military weapons
- Unconventional Oil & Gas
  - >5% revenues from (1) Oil & Gas exploration & extraction in Arctic regions (2) extracting oil sands (this category evaluates oil sands' share of total oil and gas average production in barrels of oil equivalent per day), or >5% revenues from shale energy exploration and/or production
- ESG Controversy & ESG Risk Rating
- Controversy rating of category 5 ("Severe"), and ESG Risk Rating of "Severe"

EUREX

## 6. STOXX Europe Climate Impact Index

### STOXX® Europe Climate Impact Ex Global Compact, Controversial Weapons & Tobacco Index

	<b>Weighting</b> Free-float market cap (FMC) constituent capping at 5%	Selection Based on CDP Climate Scoring
STOXX <sup>®</sup> EUROPE 600	Maintenance Quarterly rebalancing, annual review	Index Type Price Index

#### The STOXX Europe Climate Impact index has a 53.60% lower carbon footprint than the STOXX Europe 600 index

#### **STOXX Climate Impact Indices**

- Unique concept utilizing forward-looking indicators based on CDP research
- Constituents with a CDP Performance Band Score of between A (Leadership) and B-(Management)
- Focus on solving the climate problem and managing climate change risks and impact

#### **Exclusion Criteria**<sup>1</sup>

- Norms Based Screening "RED"
- Controversial Weapons "RED"
- Tobacco: > 0% Revenues from involvement in the production of tobacco products, > 5% Revenues from the wholesale or retail distribution of tobacco products, > 5% Revenues from services related to tobacco products
- Thermal Coal: > 5% Revenues from thermal coal mining, including any exposure in production or services, > 5% Revenues from generation of electric power using coal
- Civilian Firearms: > 0% Revenues from involvement in the production of civilian firearms and/or the provision of related services, > 5% Revenues from involvement in the distribution of civilian firearms
- Military: > 10% Revenues from involvement in military equipment and services
- Unconventional Oil & Gas Involvement: > 5% Revenues from the extraction and processing of oil sands, > 5% Revenues from the extraction of oil and gas extraction through arctic drilling, > 5% Revenues from hydraulic fracturing



#### Weighting

- Free-float market cap (FMC) multiplied by the corresponding Z-score carbon intensity factor of each constituent with constituent capping at 5%
- Overweight stocks with lower carbon intensities, underweight those with higher emissions

## 7. EURO STOXX<sup>®</sup> 50 Low Carbon Index

### **Environmental Investment Case**

Universe EURO STOXX 50	Weighting Price weighted: free-float market cap (FMC) Component capping of 5%	Same constituents as the benchmark
All constituents as of December each year <sup>2)</sup>	Maintenance Quarterly rebalancing, annual review	Index Type Price Index

Reduces carbon footprint without applying exclusions, as it has a 63.80% lower carbon footprint than the EURO STOXX 50 index

#### Low Carbon Indices

- No adverse effects from weight optimization
- Low tracking error with similar risk-return profile compared to the benchmark
- Aligned with "Low Carbon Benchmark" definition (article 23a) provided in proposal of EU Commission amending regulation 2016/1011
- Component capping of 5%

#### **Exclusion Criteria<sup>3</sup>**

- Norms Based Screening "RED"
- Controversial Weapons "RED"
- Tobacco: > 0% Revenues from involvement in the production of tobacco products, > 5% Revenues from the wholesale or retail distribution of tobacco products, > 5% Revenues from services related to tobacco products
- Military: > 10% Revenues from involvement in military equipment and services
- Civilian Firearms: > 0% Revenues from involvement in the production of civilian firearms and/or the provision of related services, > 5% Revenues from involvement in the distribution of civilian firearms
- Unconventional Oil & Gas Involvement: > 5% Revenues from the extraction and processing of oil sands, > 5% Revenues from the extraction of oil and gas extraction through arctic drilling, > 5% Revenues from hydraulic fracturing
- Thermal Coal: > 5% Revenues from thermal coal mining, including any exposure in production or services, > 5% Revenues from generation of electric power using coal


#### Selection

- Same constituents as the benchmark at the annual review in December
- Uses both, all stocks with Reported and Estimated Carbon Intensity data<sup>1)</sup>
- Calculate a Z-Score (Carbon-tilt overweights low emitters and underweights high emitters)

#### Weighting

- Price weighted: free-float market cap (FMC) multiplied by the corresponding Z-score carbon intensity factor of each constituent. Overweight stocks with lower carbon intensities, underweight those with higher emissions
- Component capping of 5%

2)



### EUREX

## 8. MSCI ESG Enhanced Focus Index CTB

#### Universe

- MSCI World Index
- MSCI Europe Index
- MSCI USA Index
- MSCI EM Index
- MSCI Japan Index

#### Weighting

Sector/country weights are constrained to +/-5% from the sector/country weights of the Parent Index<sup>1)</sup> Security weight in proportion to the Parent Index<sup>2)</sup> **Maintenance** Quarterly rebalancing and review

#### Key characteristics of parent index are maintained

- Tracking Error Constraint<sup>3)</sup>
- Minimum Constituent Weight: Constituent weight in the Screened Parent
- Targeted Carbon Emission:
  - Reduce the weighted average greenhouse gas intensity by 30% and by 7% on an annualized basis
  - Reduce the weighted average potential emissions intensity by 30%
  - Have at least equivalent ratio of weighted average "Green Revenues" to weighted average "Fossil Fuels-based Revenues" as that of the underlying investment universe
  - Increase the weight of companies with credible carbon reduction targets through the weighting scheme.
  - Be sector-diversified and target companies with high ESG ratings in each sector.

**Target:** Maximize exposure to positive environmental, social and governance factors while maintaining risk and return characteristics similar to parent index



#### Selection

Through an optimization process that aims to maximize exposure to ESG factors for a target tracking error budget and incorporate the minimum standards of the EU Climate Transition Benchmark (CTB). Index Type Net Total return

#### Exclusion Criteria (more details next slide)

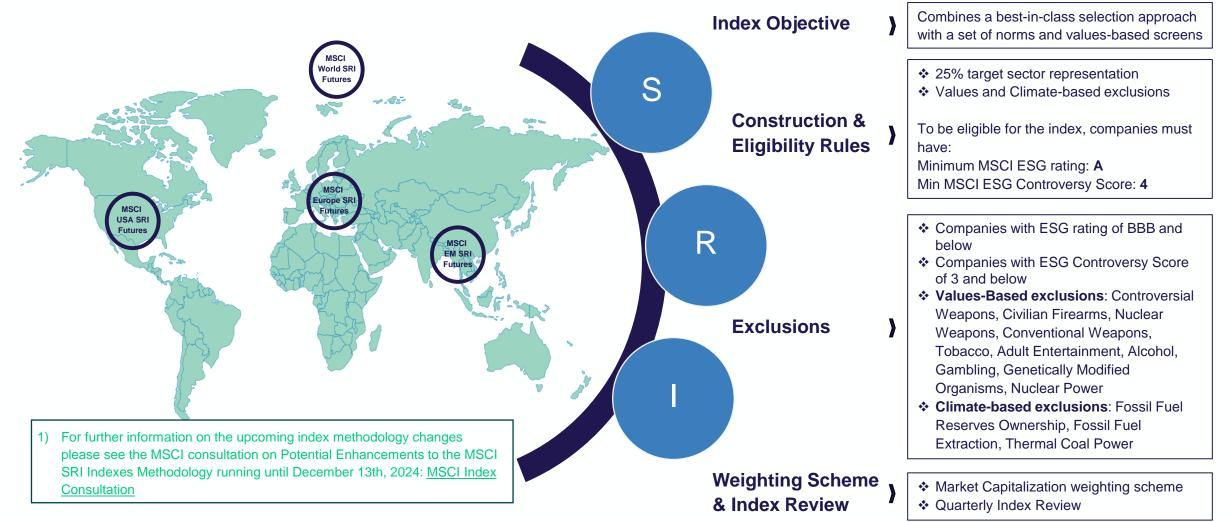
- Involvement with:
  - Thermal coal and unconventional oil and gas extraction
  - Weapons (controversial, nuclear weapons, civilian firearms, conventional weapons)
  - Tobacco
- Non-compliance with the United Nations Global Compact principles
- ESG Controversity Score = 0 (,Red Flag') Environment Controverstiy Score = 0 or 1<sup>4)</sup>
- Additional
  - Turnover cap of 10% for SAIR and 5% for QIR

For countries with less than 2.5% weight in the Parent Index, the upper bound of country weight in the MSCI ESG Enhanced Focus CTB Index is set at three times of the country's weight in the Parent Index.
 Minimum(Security Weight in the Screened Parent +2%, 3 times Security Weight in the Screened Parent), Maximum(Minimum Security Weight in Screened Parent, 0.5 times Security Weight in the Screened Parent)
 Subject to a predicted tracking error target (0.75% for World, USA, Japan, Europe and 1.0% for EM )

4) More on MSCI ESG Controversies, please see <u>https://www.msci.com/documents/10199/acbe7c8a-a4e4-49de-9cf8-5e957245b86b</u>

5) For further information on the upcoming index methodlogy changes please see the MSCI consultation: MSCI Index Consultation

## 9. MSCI Socially Responsible Investing (SRI) Indexes<sup>1)</sup>



## 10. STOXX SRI (Socially Responsible Investing) Index<sup>2)</sup>

Universe	Selection Best-in-class & norms and values-based screens	<b>Weighting</b> Free Float Market Capitalization, 10% Cap	<ul> <li>Methodology changes to be implemented in December 2024:</li> <li>Switch of legacy Sustainalytics indicators to</li> </ul>
STOXX EUROPE 600	Maintenance	Index Type	the equivalent ISS ESG indicators
	Quarterly review	Price Index	

### Selection criteria<sup>1)</sup>

#### **Emission Exclusions**

 Remove 10% highest emitters (companies are screened on Scope 1 & 2 emission intensities based on ISS ESG emissions data)

#### **Baseline Exclusions**

- Global Standard Screening
- Controversial Weapons
- ESG controversies (Category 5)
- ESG Risk Ratings (Severe)

#### Exclusion of ESG laggards

ESG Score < 50 or #N/A</li>

#### **Product Involvement**

TobaccoThermal CoalUnconventional Oil & GasWeaponsAdult EntertainmentAlcoholGamblingConventional Oil & GasNuclear Power

#### **Best in Class / Final selection**

- Allocate to11 ICB Industry groups
- Rank according to ESG scores
- Top-ranked securities selected per ICB until
- target ICB + Stock Count reached
- Target number of securities = 200

#### **Product Involvement Screens**

Tobacco production	>0%
Tobacco retail/distribution	>0%
Tobacco related products/services	>0%
Thermal coal extraction	>0%
Thermal coal power generation capacity	>0%
Nuclear power: production, products/services, power distribution	>25%
Oil Sands	>0%
Small arms: civilian customers, key components	>0%
Small arms: retail/distribution, law enforcement	>5%
Military contracting: weapons	>0%
Military contracting: non-weapons	>5%
Adult entertainment production	>0%
Adult entertainment distribution	>5%
Alcohol	>5%
Gambling	>5%
Oil & Gas: production/extraction	>0%
Oil & Gas: power generation capacity, products/services	>25%
Arctic Oil & Gas	>0%
Shale Energy	>0%

In case a company increases its ESG Controversy Rating to Category 5 (Severe) and becomes non-complaint based on the Sustainalytics Global Standards Screening assessment, the company is deleted on the third dissemination day. The constituent's weight will be distributed among the remaining constituents.<sup>2</sup>

### **Disclaimer**

#### © Eurex 2024

Deutsche Börse AG ("DBAG"), Clearstream Banking AG ("Clearstream"), Eurex Frankfurt AG ("Eurex"), Eurex Clearing AG ("Eurex Clearing") and Eurex Repo GmbH ("Eurex Repo") are corporate entities and are registered under German law. Eurex Global Derivatives AG is a corporate entity and is registered under Swiss law. Clearstream Banking S.A. is a corporate entity and is registered under Luxembourg law. Eurex Frankfurt AG is the administrating and operating institution of Eurex Deutschland. Eurex Deutschland is in the following also referred to as the "Eurex Exchange".

All intellectual property, proprietary and other rights and interests in this publication and the subject matter hereof (other than certain trademarks and service marks listed below) are owned by DBAG or its affiliates and subsidiaries or used under authorization by their respective owners, including, without limitation, all patent, registered design, copyright, trademark and service mark rights. While reasonable care has been taken in the preparation of this publication to provide details that are accurate and not misleading at the time of publication DBAG, Clearstream, Eurex, Eurex Clearing, Eurex Repo as well as the Eurex Exchange and their respective subsidiaries, servants and agents (a) do not make any representations or warranties, whether express or implied, regarding the information contained herein, including, without limitation, with respect to (i) the methodological approach and principles of ESG index providers for the composition and sustainability assessment of their ESG indices and (ii) the actual composition of the indices, including without limitation any implied warranty of merchantability or fitness for a particular purpose or any warranty with respect to the accuracy, correctness, quality, completeness or timeliness of such information, and (b) shall not be responsible or liable for any third party's use of any information contained herein under any circumstances, including, without limitation, in connection with actual trading or otherwise or for any errors or omissions contained in this publication.

This publication is published for information purposes only and shall not constitute investment advice respectively does not constitute an offer, solicitation or recommendation to acquire or dispose of any investment or to engage in any other transaction. This publication is not intended for solicitation purposes but only for use as general information. All descriptions, examples and calculations contained in this publication are for illustrative purposes only. Eurex and Eurex Clearing offer services directly to members of the Eurex Exchange respectively to clearing members of Eurex Clearing. Those who desire to trade any products available on the Eurex market or who desire to offer and sell any such products to others or who desire to possess a clearing license of Eurex Clearing to participate in the clearing process provided by Eurex Clearing, should consider legal and regulatory requirements of those jurisdictions relevant to them, as well as the risks associated with such products, before doing so. Only Eurex derivatives that are CFTC-approved may be traded via direct access in the United States or by United States persons, A complete, up-to-date list of Eurex derivatives that are CFTC-approved is available at: https://www.eurex.com/ex-en/rules-regs/eurexderivatives-us/direct-market-access-from-the-us. In addition. Eurex representatives and participants may familiarize U.S. Qualified Institutional Buyers (QIBs) and broker-dealers with certain eligible Eurex equity options and equity index options pursuant to the terms of the SEC's July 1, 2013 Class No-Action Relief. A complete, up-to-date list of Eurex options that are eligible under the SEC Class No-Action Relief is available at: https://www.eurex.com/ex-en/rules-reas/eurex-derivatives-us/eurex-options-in-the-us-for-eligiblecustomers. Lastly, U.S. QIBs and broker-dealers trading on behalf of QIBs may trade certain single-security futures and narrow-based security index futures subject to terms and conditions of the SEC's Exchange Act Release No. 60,194 (June 30, 2009), 74 Fed. Reg. 32,200 (July 7, 2009) and the CFTC's Division of Clearing and Intermediary Oversight Advisory Concerning the Offer and Sale of Foreign Security Futures Products to Customers Located in the United States (June 8, 2010). Trademarks and Service Marks Buxl®, DAX®, DivDAX®, eb.rexx®, Eurex®, Eurex Repo®, Strategy Wizard®, Euro GC®, FDAX®, FWB®, GC Pooling®, CPI®, MDAX®, ODAX®, SDAX®, TecDAX®, USD GC Pooling®, VDAX®, VDAX-NEW® and Xetra® are registered trademarks of DBAG or its affiliates and subsidiaries. MSCI®. EAFE®, ACWI® and all MSCI indexes (the "Indexes"), the data included therein, and service marks included therein are the intellectual property of MSCI Inc., its affiliates and/or their licensors (together, the "MSCI Parties"). The Indexes are provided "as is" and the user assumes the entire risk of any use it may make or permit to be made of the Indexes. No MSCI Party warrants or guarantees the originality, accuracy and/or completeness of the Indexes and each expressly disclaims all express or implied warranties. No MSCI Party shall have any liability for any errors or omissions in connection with any of the Indexes, or any liability for any direct. indirect, special, punitive, consequential or any other damages (including lost profits) even if notified of the possibility of such damages. For full disclaimer see msci.com/disclaimer. ATX®, ATX® five, CECE® and RDX® are registered trademarks of Vienna Stock Exchange AG. IPD® UK Quarterly Indexes are registered trademarks of Investment Property Databank Ltd. IPD and have been licensed for the use by Eurex for derivatives. SLI®. SMI® and SMIM® are registered trademarks of SIX Swiss Exchange AG. The STOXX® indexes, the data included therein and the trademarks used in the index names are the intellectual property of STOXX Limited and/or its licensors. Eurex derivatives based on the STOXX® indexes are in no way sponsored, endorsed, sold or promoted by STOXX and its licensors and neither STOXX nor its licensors shall have any liability with respect thereto. PCS® and Property Claim Services® are registered trademarks of ISO Services, Inc. Korea Exchange, KRX, KOSPI and KOSPI 200 are registered trademarks of Korea Exchange Inc. The names of other companies and thirdparty products may be trademarks or service marks of their respective owners. FTSE® is a trademark of the London Stock Exchange Group companies and is used by FTSE International Limited under license. The names of other companies and third-party products may be trademarks or service marks of their respective owners. PRIIPs: Eurex Deutschland qualifies as manufacturer of packaged retail and insurance-based investment products (PRIIPs) under Regulation (EU) No 1286/2014 on key information documents for packaged retail and insurance-based investment products (PRIIPs Regulation) and provides key information documents (KIDs) covering PRIIPs traded on Eurex Deutschland on its website under the following link: https://www.eurex.com/ex-en/rules-regs/priips-kids. In addition, according to Art. 14(1) PRIIPs Regulation the person advising on, or selling, a PRIIP shall provide the KID to retail investors free of charge.